

FINANCIAL RESULTS

TI I I I I I I I

For The 6-Month Financial Period Ended 30 September 2019



FUND OVERVIEW AS AT 30 SEPTEMBER 2019



Listing Date 21 December 2006

Total Number of Units Issued

686,401,600 units

Sector/Type of Properties

Commercial Office and Retail

No. of Investment Properties 9

Investment Properties

RM1,661.8 million

Total Asset Value RM1,675.9 million

Borrowings RM797.8 million

Gearing 47.6%

Net Asset Value RM843.2 million

Net Asset Value Per Unit

RM1.2284 (before income distribution) RM1.2098 (after income distribution)

Closing Unit Price RM0.495

Market Capitalisation RM339.8 million

STATEMENT OF COMPREHENSIVE INCOME



RM'000		Financial Period Ended		Changes	
		30-Sep-19	30-Sep-18	RM	%
Gross Revenue	(i)	58,253	57,679	574	1.0%
Property Expenses	(ii)	(22,025)	(19,473)	(2,552)	-13.1%
Net Property Income		36,228	38,206	(1,978)	-5.2%
Interest and Other Income		222	100	122	121.6%
Total Income		36,450	38,306	(1,856)	-4.8%
Non-property Expenses		(4,458)	(4,496)	38	0.9%
Interest Expenses	(iii)	(19,227)	(19,525)	298	1.5%
Realised Net Income		12,765	14,285	(1,520)	-10.6%
Unrealised Gain on Revaluation of Derivative		263	360	(97)	-26.8%
Unrealised Gain/(loss) on Financial Liabilities Measured at Amortised Cost		203	(278)	481	173.0%
Total Comprehensive Income For The Period		13,231	14,367	(1,136)	-7.9%
- Realised		12,765	14,285	(1,520)	-10.6%
- Unrealised		466	82	384	470.5%
		13,231	14,367	(1,136)	-7.9%

- (i) In the first half of the current financial year, the Trust's gross revenue improved 1.0% year-on-year to RM58.3 million mainly contributed by higher average occupancy at Wisma AmFIRST, Prima 10, Menara AmFIRST and The Summit Office. However, the increase was partially offset by lower gross revenue in Menara AmBank, The Summit Retail and Jaya 99 as a result of lower average occupancy.
- (ii) Property expenses were higher by 13.1% as compared to the preceding year to date mainly due to the increase in the service charges at The Summit Subang USJ with effect from 1 September 2018 as well as higher utilities expenses.
- (iii) Interest expense marginally decreased by 1.5% mainly due to lower cost of fund as a result of a reduction in the Overnight Policy Rate by 25 basis points in May 2019.

STATEMENT OF FINANCIAL POSITION



RM'000	As at	As at	Change	S
	30-Sep-19	31-Mar-19	RM	%
Investment Properties	1,661,752	1,657,045	4,707	0.3%
Right-of-use assets	231	-	231	100.0%
Trade Receivables	3,396	5,431	(2,035)	-37.5%
Other Receivable, Deposit & Prepayment	6,158	7,105	(947)	-13.3%
Cash and Bank Balances	4,365	2,265	2,100	92.7%
Total Assets	1,675,903	1,671,846	4,057	0.2%
Borrowings	(797,763)	(791,085)	6,678	0.8%
Other Liabilities	(34,985)	(36,217)	(1,232)	-3.4%
Total Liabilities	(832,748)	(827,302)	5,446	0.7%
Net Asset Value (NAV)	843,155	844,544	(1,389)	-0.2%
Number of Units in Circulation ('000 unit)	686,402	686,402	-	-
Closing Unit Price (RM)	0.495	0.535	(0.040)	-7.5%
Market Capitalisation (RM'000)	339,769	367,225	(27,456)	-7.5%
NAV per unit (RM)				
- Before income distribution	1.2284	1.2304	(0.0020)	-0.2%
- After income distribution	1.2098	1.2091	0.0007	0.1%

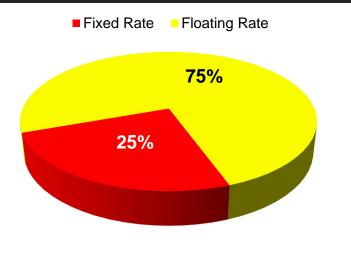
CAPITAL & INTEREST RATE MANAGEMENT



	As At	As At
	30-Sep-19	31-Mar-19
Total Borrowings (RM'000)	797,763	791,085
Total Asset Value (RM'000)	1,675,903	1,671,846
Gearing (%)	47.6%	47.3%
Weighted Average Interest Rate (%)	4.62%	4.81%
Interest Cover (Times)	1.66	1.73

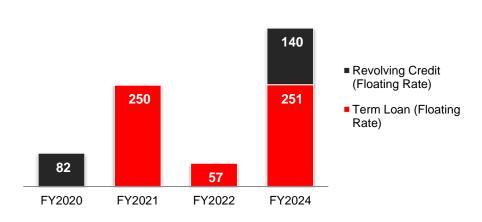
RM'million

Interest Rate Management



✓ 25% Fixed Rate : 75% Floating Rate

Debt Expiry Profile



* The weighted average maturity will be 2.65 years.

INVESTMENT PROPERTIES





No.	Property Portfolio	Location	NLA (sf)	No. of Car	Valuation as at 30 September 2019		
				park	RM mil	RM psf	
1	Bangunan AmBank Group	Kuala Lumpur	360,166	522	264	733	
2	Menara AmBank	Kuala Lumpur	458,187	557	322	702	
3	Menara AmFIRST	Petaling Jaya	155,747	324	66	423	
4	Wisma AmFIRST	Kelana Jaya	284,355	645	118	415	
5	The Summit Subang USJ	Subang Jaya			372		
	Retail		570,656	-	188	329	
	Office		138,604	-	47	337	
	Hotel		286,600 / 332 rooms	-	95	RM280,120 per room	
	Carpark		-	1,966	42	RM20,752 per bay	
6	Prima 9	Cyberjaya	111,224	414	73	653	
7	Prima 10	Cyberjaya	100,272	322	66	655	
8	Jaya 99	Melaka	225,912	551	104	460	
9	Mydin HyperMall	Bukit Mertajam	536,507	1,242	278	518	
	TOTAL		2,941,630	6,543	1,662		

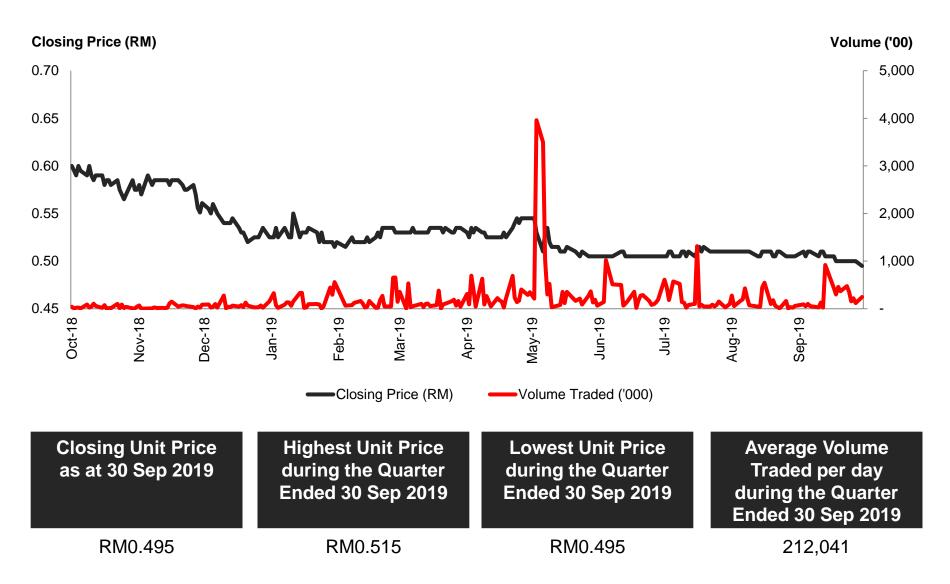
PORTFOLIO OCCUPANCY (%)



	Committed	Actual Occupancy (%)			
	Occupancy (%) as at 30 Sep 2019	As at 30 Sep 2019	As at 30 Jun 2019	As at 31 Mar 2019	As at 31 Mar 2018
Bangunan AmBank Group	100.0%	100.0%	100.0%	99.6%	99.6%
Menara AmBank	72.5%	72.5%	72.7%	72.7%	82.4%
Menara AmFIRST	68.5%	68.5%	68.5%	68.5%	58.7%
Wisma AmFIRST	97.3%	97.3%	95.7%	97.6%	66.6%
The Summit Subang USJ (Office)	89.6%	89.6%	89.6%	82.2%	72.7%
The Summit Subang USJ (Retail)	72.4%	70.8%	74.6%	74.6%	77.9%
Prima 9	100.0%	100.0%	100.0%	100.0%	100.0%
Prima 10	83.8%	83.8%	83.9%	83.9%	60.1%
Kompleks Tun Sri Lanang (also known as Jaya 99)	89.7%	89.7%	89.7%	89.7%	93.4%
Mydin HyperMall, Bukit Mertajam	100.0%	100.0%	100.0%	100.0%	100.0%
Overall Portfolio	86.6%	86.3%	86.9%	86.7%	84.4%

UNIT PRICE & TRADING PERFORMANCE





TOP 10 UNITHOLDERS AS AT 30 SEPTEMBER 2019



No	Name	% Unit Held
1	AmBank (M) Berhad	26.7
2	Yayasan Azman Hashim	11.4
6	AmMetLife Insurance Berhad	1.6
Total ·	Related Parties	39.7
3	Employees Provident Fund Board	3.3
4	Yayasan Hasanah	2.5
5	Valuecap Sdn Bhd	1.9
7	DFN Resources Sdn Bhd	1.0
8	Exempt an for DBS Bank Ltd (SFS)	0.8
9	Lim Soon Huat	0.7
10	Seng Siaw Wei	0.7
Total		50.6

DISCLAIMER



- The information contained herein does not carry any right of publication or disclosure to any other party. Neither this proposal nor its content may be used for any other purpose without prior written consent of AmREIT Managers Sdn Bhd ("AmREIT").
- The information may contain forward-looking statements that involves risks and uncertainties. Prospective investors are cautioned that actual results may differ materially from those set forth in any forward-looking statements herein as a result of a number of risks, uncertainties and assumptions.
- The information does not constitute an offer or invitation to purchase or subscribe for any units in the AmFIRST REIT. Any decision to purchase shares in the offering should be made solely on the basis of the information contained in the prospectus to be published in due course in conjunction with the listing exercise.
- AmREIT expressly disclaims any and all liabilities to any parties or representations, expressed or implied, contained in or omissions from the documents or any other written or oral communications transmitted as a result of the circulation, publication, reproduction or use of this document.